

TGM3

series



Product Segments

- Ergo Motion
- Industrial Motion

The TGM3 series is TiMOTION's compact size gear motor. It was designed primarily for ergonomic applications like height adjustable workstations and tables, but can be used in many other applications. This economical product allows for fast, smooth and quiet adjustment of built-in spindles through the use of external limit switches. Shafting allows for the mechanical synchronization of dual spindles.

General Features

Max. rated torque 4.6Nm

at full performance

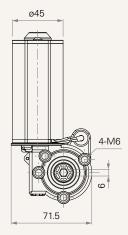
Hexagon hole for the shaft by 6mm diameter

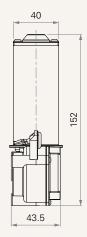
Low noise

1

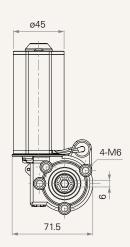
Drawing

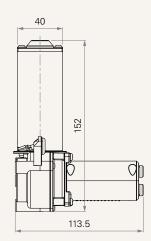
Standard Dimensions -Without TES2 (mm)





Standard Dimensions -With TES2 (mm)





Load and Speed

CODE	Torque Load (Nm)	Self Locking Force (Nm)	Typical Current (A)		Typical Speed (RPM, ±5%)		Hall Sensor Output		
			No Load 32V DC	With Load 24V DC	No Load 32V DC	With Load 24V DC	Magnet Poles	Period (ms)	
								No Load 32V DC	With Load 24V DC
Motor Speed	(3800RPM)								
Α	4.6	1.7	1.0	3.2	130	61	2	11.1~12.2	24.1~26.7
C	2.3	0.2	1.0	3.2	259	121	2	11.1~12.2	24.1~26.7
Motor Speed	(2200RPM)								
В	3.7	1.7	0.5	1.6	75	26	2	18.3~22.0	56.2~62.2
D	1.8	0.2	0.5	1.6	151	52	2	18.3~22.0	56.2~62.2

Note

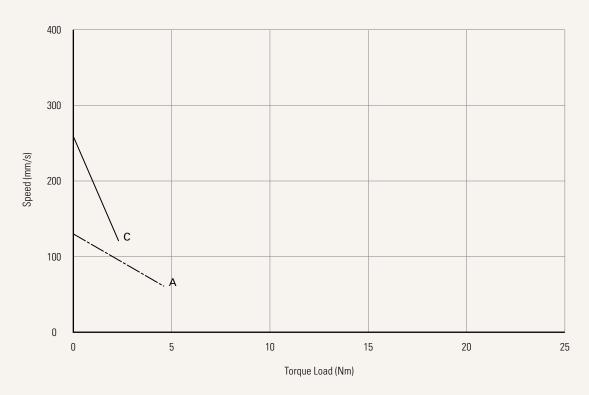
- 1 Please refer to the approved drawing for the final authentic value.
- 2 The current & speed in table and diagram are tested with TiMOTION control boxes, and there will be around 10% tolerance depending on different models of the control box. (Under no load condition, the voltage is around 32V DC. At rated load, the voltage output will be around 24V DC)



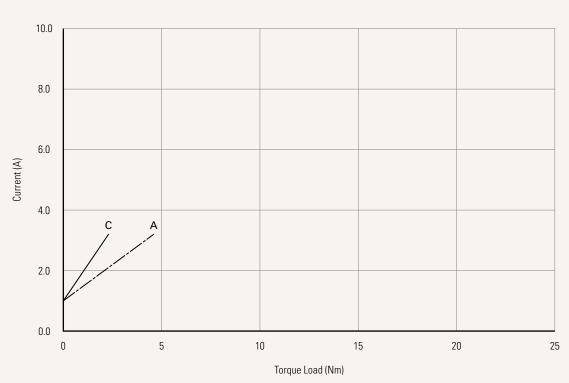
Performance Data (24V DC Motor)

Motor Speed (3800RPM)

Speed vs. Torque Load



Current vs. Torque Load

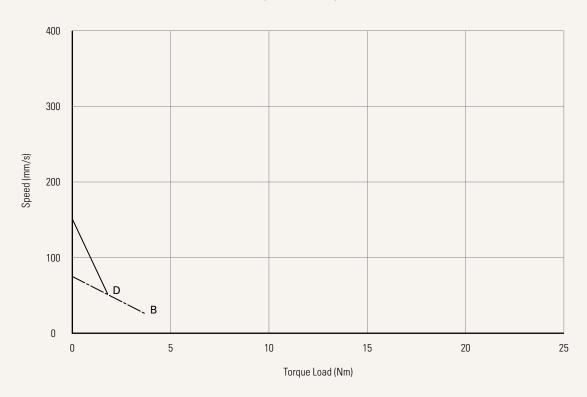




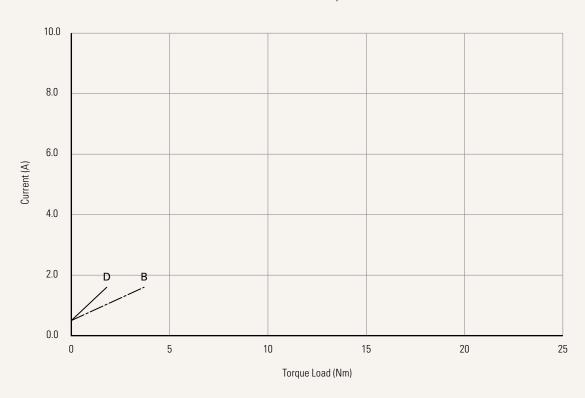
Performance Data (24V DC Motor)

Motor Speed (2200RPM)

Speed vs. Torque Load



Current vs. Torque Load





TGM3 Ordering Key



Version: 20181122-J

TGM3

Voltage	2 = 24V			
Load and Speed	See page 2			
Output Signal	0 = Without	2 = Hall sensor * 2		
Brake	0 = Without			
Plug See page 6	0 = Tinned leads	1 = DIN 6P, 90°	2 = Molex 8P	
Cable Length (mm)	0 = Straight, 1000	1 = Straight, 1500	2 = Straight, 2000	3 = Curly, 1000
Bracket	0 = Without			
External Limit Switch (TES2)	0 = Without	1 = With		
TES2 Number of Output Rotation	00 = Without XX = Number of output rotations (between13~17 & 25~35 rotations, factory preset)			

5

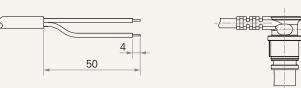
TGM3 Ordering Key Appendix



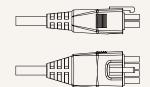
Plug

0 = Tinned leads

1 = DIN 6P, 90° plug








TBS Series - the combination of TGM and TBS

TBS	Input Torque	TGM					
		TGM1	TGM2	TGM3	TGM4	TGM7	
TBS1	#1	V	V	V	V	-	
TBS2	#1	-	-	-	-	V	
TBS3	#1	-	-	-	-	V	
TBS4	#1	V	V	V	V	-	
TBS5	#1	V	V	V	V	-	
TBS9	#1	V	V	V	V	-	
TBS10	#1	V	V	V	V	-	

Note

- 1 The combinations of TGM and TBS are marked as "v" on the above table.
- 2 When choosing the combination of TBS2 / 3 and TGM7, the hexagonal drive shaft is not required.
- 3 When choosing the combination of TBS1 / 4 / 5 / 9 / 10 and TGM1 / 3 / 4, the extra order of hexagonal drive shaft is needed.
- 4 Please refer to the table below for the serial numbers and the dimensions of the component.

Hexagonal drive shaft



CODE	L (mm)
32709-0101-175-1	175
32709-0101-200-1	200
32709-0101-270-1	270
32709-0101-375-1	375
32709-0101-470-1	470
32709-0101-570-1	570

Terms of Use