

TEK17 series

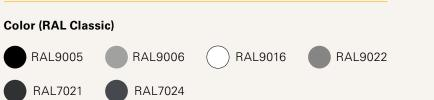
Product Segments

• Ergo Motion

General Features

| Maximum Load | 70kg | | | | |
|---|--|--|--|--|--|
| Constant Speed(<70Kg) | 3 stage column 36mm/s | | | | |
| | 2 stage column 31mm/s | | | | |
| Weight of TEK17 Package | 27Kg* | | | | |
| | *The actual weight of package may vary | | | | |
| | due to customer's selection of components. | | | | |
| Accessories (optional) | Enhanced anti-collision feature with | | | | |
| | t-touch, TWC, TFA1/3 | | | | |
| Low Standby Power | <0.1W | | | | |
| Multiple column and control options | | | | | |
| High strength and stability -Steel construction | | | | | |





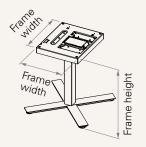






Drawing

Dimensions



Frame DimensionsRecommended Work Surface DimensionsWidth* Depth (mm)Width (mm)Depth (mm)450*380500~800450~600

• 2-Stage



| Column Type | Frame Height (mm) | Stroke (mm) | Stroke (mm) | |
|--------------|-------------------|-------------|-------------|--|
| 3-Stage | 630~1280 | 650 | | |
| 3-Stage (M) | 600~1260 | 660 | | |
| 3-Stage (S)* | 560~1220 | 660 | | |
| 2-Stage | 680~1180 | 500 | | |

• 3-Stage






TEK17 series



Top Plate





TEK17 Series



• 2-Stage





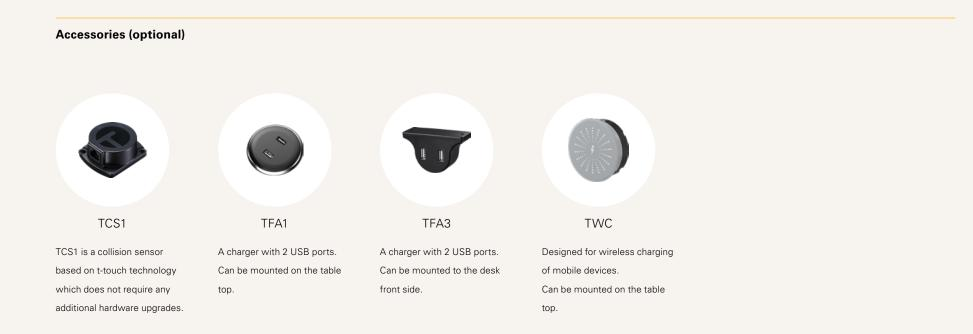
TEK17 Series





TEK17 Series







TEK17 Ordering Key



| | | | | | | Version: 20181016-D | | |
|-------------------|--------------------------|---------------------|------------------------------|---|---------------------------|-----------------------------|--|--|
| TL Model | 004 = TL4 | 010 = TL10 | 013 = TL13 | 015 = TL15 | 04S = TL4S | 13S = TL13S | | |
| <u>See page 4</u> | | | | | | | | |
| Foot (mm) | 0 = Without | | 1 = Style A, thickness: 5, F | 1 = Style A, thickness: 5, F1 & F2: 750, Standard | | | | |
| <u>See page 3</u> | | | | | | | | |
| Color | 1 = Black (RAL 9005) | 2 = Grey (RAL 9006) | 3 = White (RAL 9016) | 4 = Special grey (RAL 9022) | 6 = Matte Black (RAL7021) | 7 = Graphite grey (RAL7024) | | |
| TC Model | 1 = TC11 | | | | | | | |
| Handset Model | 1 = TH37 | 5 = TDH3 | 9 = TFH13 | E = TDH8 | K = TDH16 | P = TDH9P | | |
| See page 5 | <u>page 5</u> 2 = TFH8 | 6 = TDH4 | B = TH14 | F = TDH8D | L = TDH6PR | Q = TDH15 | | |
| | 3 = TDH1 | 7 = TDH5 | C = TFH21 | G = TDH11P | M = TDH5PR | R = TDH18P | | |
| | 4 = TDH2 | 8 = TDH6 | D = TDH8P | H = TDH12P | N = TDH13P | | | |
| Top Plate (mm) | 1 = Style A, thickness 3 | 2 = Style B | | | | | | |
| <u>See page 3</u> | | | | | | | | |
| Desk Type | 0 = Freestanding | 1 = Wall-attached | | | | | | |
| Charger Model | 0 = Without | 1 = TFA3 | | | | | | |

TEK17

Terms of Use

The user is responsible for determining the suitability of TiMOTION products for a specific application. TiMOTION products are subject to change without prior notice.