

# **Product Segments**

# • Ergo Motion

## **General Features**


Frame Orientation	Rectangular				
Maximum Load	80kg				
Constant Speed	(<80Kg)				
3 Stage Column	33mm/s				
Weight of TEK21 Package	31Kg*				
	*The actual weight of package may vary				
	due to customer's selection of components.				
Accessories (optional)	Enhanced anti-collision feature with				
	t-touch, TFA1/3, TWC				
Low Standby Power	<0.1W				
Multiple control options					
High strength and stability – Stee	el construction				
Semi-Preassembled – Motor and	control box are mounted within the				
frame					


RAL9016

RAL9022







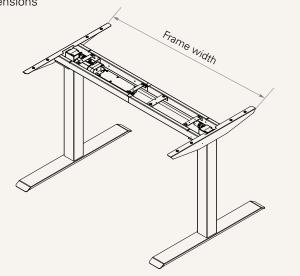






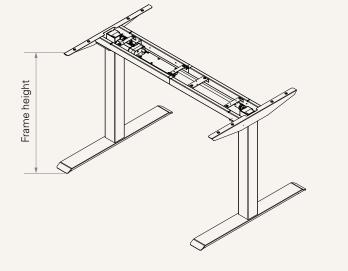
## Drawing

Dimensions



Frame Dimensions	Recommended Work Surface Dimensions				
Width (mm)	Width (mm)	Depth (mm)			
1050~1600	1100~1700	700~1000			

Column Type	Frame Height (mm)	Stroke (mm)
3-Stage	630~1280	650









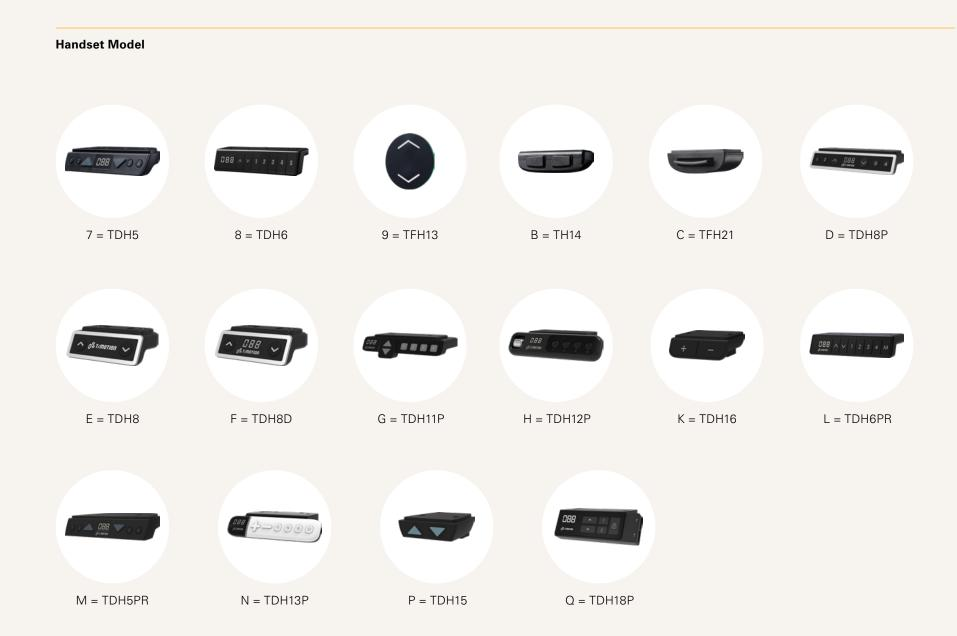
Code	Style	Thickness	Length (mm)	Code	Style	Thickness	Length (mm)
1	А	8	750	G	В	5	680
2	А	5	750	н	В	8	550
3	В	5	750	L	D	Tube	550
4	В	8	750	м	А	5	600
6	С	Aluminum extrusion	750	Ν	А	8	680
7	D	Tube	750	Р	С	Aluminum extrusion	600
8	А	5	550			C-leg	
9	А	5	680	5	А	8	750
С	А	8	550	Е	А	8	680
D	С	Aluminum extrusion	550	J	В	8	680
F	В	5	550	к	В	8	750

# End Pipes (mm) Style A Style C (for fixed tabletop) (for C leg, fixed tabletop)

Handset Model










## Accessories (optional)





# TEK21 Ordering Key

TEK21

# 0° T*i* MOTION

Load and Speed	В							
	Note: please contact TIMOTION before making an order							
Stroke & Retracted Length (mm)	650 & 620							
Foot (mm)	See page 3							
Color	1 = Black (RAL 9005), wiper: black 4			cial grey (RAL 9022), wiper: black 8 = Special grey (RAL 9022), wiper:				
						L 7021, wiper: black		
	3 = White (RAL 9016), wiper: black 7 = White (F		RAL 9016), wiper: white C = Graphite grey (RAL7024), wiper: black		<			
TC	1 = TC11							
Hand Control	0 = Without	3 = TDH1	6 = TDH4	9 = TFH13	D = TDH8P	G = TDH11P	L = TDH6PR	P = TDH15
<u>See page 4~5</u>	1 = TH37	4 = TDH2	7 = TDH5	B = TH14	E = TDH8	H = TDH12P	M = TDH5PR	Q = TDH18P
	2 = TFH8	5 = TDH3	8 = TDH6	C = TFH21	F = TDH8D	K = TDH16	N = TDH13P	
End Pipe (mm) See page 4	1 = Style A, fixation holes, E1 & E2: 600, Standard 2 = Style C, fixation I			2 = Style C, fixation holes, E	1 & E2: 700, for C leg	3 = Style	C, fixation holes, E1 & E	2: 650, for C leg
Desk Frame (mm)	1 = Outer pipe 20*40, W: 1050-1600; U type connection pipe, standard							
Column Shape	1 = Square, 3 stage							

### Terms of Use

The user is responsible for determining the suitability of TiMOTION products for a specific application. TiMOTION products are subject to change without prior notice.